









CISALER by PRIME TIME Mfg.

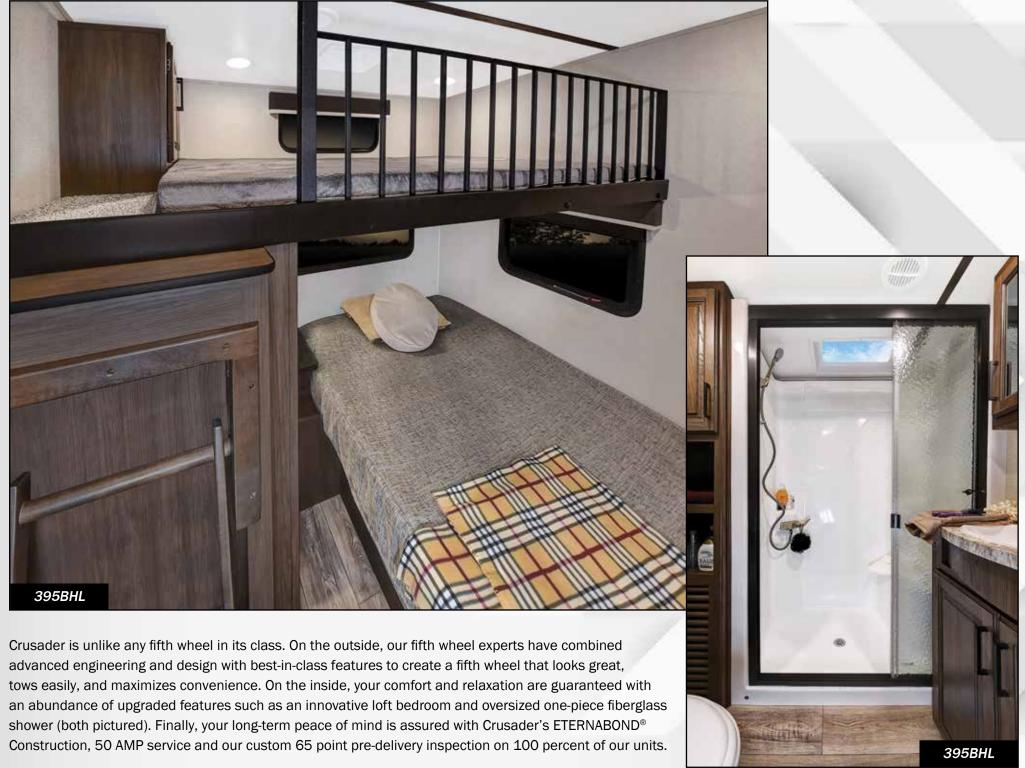
Within us all, there's a calling to achieve ever-greater things; a search for a higher standard. In creating Crusader, we asked our engineers and design team to throw caution to the wind and engage in serious "outside the box" thinking. We challenged them to think beyond the status quo and reach for product innovations not currently offered. We said, "Make Crusader a new standard in fifth wheels." Needless to say, they took the challenge to heart. The result of their efforts represents a new standard in fifth wheels — A HIGHER STANDARD — Crusader.





Crusader kitchens are by far the best in its class! We have designed our kitchens with large countertop preparation areas, enormous amounts of storage and large pantries. Crusader kitchens are appointed with many modern amenities such as solid surface countertops, stainless steel sinks, pull out sprayer faucet, and large storage drawers. Crusader kitchens are definitely built to a **Higher Standard!**





A HIGHER STANDARD



Crusader bedrooms are built for comfort and convenience. Every Crusader model features large 60" x 80" Ever Rest® select foam beds while several models come with a king bed option. Large ceilings make Crusader bedrooms feel spacious and roomy, and large closets provide ample storage. Our slide-out models are washer and dryer ready as well. Everywhere you look, there are numerous upgrades that will make your Crusader the envy of the campground!

VALUE-ADDED FEATURES



WINEGARD 4G BOOST TECHNOLOGY



WIFI PREP



SINK COVERS



1¹/₄" ACCESSORY HITCH



DESIGNER LIGHTING PACKAGE (SELECT MODELS)



AUTO-LEVELING SYSTEM



4-DOOR GAS/ELECTRIC REFRIGERATOR



TIRE PRESSURE MONITOR



2.0 AMP USB CHARGERS



HIGH GLOSS GEL COAT



FURRION CHEF COLLECTION KITCHEN



BLACK OUT ROLLER SHADES



RAISED PANEL HARD WOOD CABINETRY



SLIDE OUT FASCIA
ACCENT LIGHTING



















UVW (Unloaded Vehicle Weight)* is the typical weight of the unit as manufactured at the factory. It includes all weight at the unit's axle(s) and tongue or pin and LP Gas.

The UVW does not include cargo, fresh potable water, additional optional equipment or dealer installed accessories. *Estimated Average based on standard build optional equipment.

CCC (Cargo Carrying Capacity)** is the amount of weight available for fresh potable water, cargo, additional optional equipment and accessories. CCC is equal to GVWR

minus UVW. Available CCC should accommodate fresh potable water (8.3 lbs per gallon). Before filling the fresh water tank, empty the black and gray tanks to provide for more

cargo capacity. ** Estimated average based on standard build optional equipment.

See back page for additional specification definitions.

SPECIFICATIONS	297RSK	315RSK	330MBH	381MBH	382MBH	395BHL
LENGTH	32' 6"	35' 8"	38' 2"	42' 4"	42' 4"	40' 11"
HEIGHT	11' 8"	12' 9"	11' 8"	13' 3"	13' 3"	12' 9"
HITCH WEIGHT	1,435 lb.	2,052 lb.	1,625 lb.	TBD lb.	2,390 lb.	2241 lb.
UNLOADED VEHICLE WEIGHT (UVW)	9,194 lb.	10,101 lb.	10,783 lb.	TBD lb.	13,129 lb.	11,990 lb.
CARGO CARRYING CAPACITY (CCC)	2,441 lb.	2,151 lb.	2,842 lb.	TBD lb.	2,371 lb.	2,251 lb.

CONSTRUCTION

High Gloss Gel Coat Fiberglass Exterior 5" Truss Rafters On 16" Centers with 3/8" WALK ON Decking Fiberglass Roof Insulation with Astrofoil (R-52) One Piece TPO Roof with 12 Year Warranty Upgraded Water Line Fittings with 25 Year Warranty Easy Access Low Point Drains Easy Access Fresh Water Drains Fresh Water Capacity - 60 Gallons Waste Water Capacity - 35 Gallons Gray Water Capacity - 70 Gallons

EXTERIOR STANDARDS

Exterior Speakers Folding Grab Handle

Doggy D-Ring

Bottle Opener

Roof Ladder

Spare Tire

Solid Surface Countertops and Sink Covers Fiberglass Gel Coat Front Cap with LED Lights Polished Nickel Fixtures and Hardware Dexter "E-Z LUBE" Axle Hubs Deep, Single Bowl Stainless Steel Sink Auto Leveling System Oversized Pass Thru Baggage Doors Stainless Steel Appliances Extended Drip Spouts Black, Dark Tinted, Radius Safety Glass Windows **BATHROOM** 30 lb. LP Bottles - Weight Distribution Design Exterior Camp Kitchen with Capital Grill (select models)

INTERIOR STANDARDS

Sound Bar with HDMI Pass Through

Theater Seating with Recliners (select models)

Prepped for Bedroom Air Conditioner

Dexter E-Z Flex Rubberized Suspension

Quick Connect Exterior LP Connection

30" Radius Friction Hinge Entry Door

Cable/Satellite Digital Antenna

16" Aluminum Wheels and Tires

Leak Guard Assurance Process

Outside Television Hook-Up

LED Lit "Smart Arm" Awning

Detachable Power Cord

50 AMP Electrical System

Premium Vinyl Flooring

Residential Hide-A-Bed Sofa

Roller Shades

Large LED TV

Hardwood Cabinet Doors CO Detector Solid Wood Core Cabinets LP Detector Predrilled and Screwed Cabinetry Fire Extinguisher Ball Bearing Extended Drawer Glides Propane Alarm Separate Cable/Satellite Prep Smoke Alarm Upgraded Residential Carpet Large Panoramic Slide Room Windows (select models)

ADVANTAGE PACKAGE (MANDATORY)

12 Cubic Foot Gas/Electric Refrigerator

Exclusive Eternabond Construction "Super Turn" Front Cap with LED Lights Auto-Leveling System

R-Values Calculated at 80° Ambient Temperature

APPLIANCES/EQUIPMENT

15,000 BTU "Quiet Cool" Air Conditioner 35,000 BTU High Capacity Gas Furnace Range Hood With Light And Exhaust 12 Cubic Foot Gas/Electric Refrigerator 6 Gal. Gas/Electric Water Heater with DSI Water Heater Bypass Hi Capacity 12 Volt Water Pump EZ Winterization Hook-Up Washer/Dryer Prep (bed slide models)

KITCHEN

30" Residential Style Microwave (bed slide models) Oversized Pots and Pans Drawer (most models)

King Size Shower with Seat Glass Shower Enclosure One-Piece Fiberglass Tub Surround (bed slide models) Deluxe Skyview® Skylight Over Tub Power Vent Fan Porcelain Toilet with Foot Flush Medicine Cabinet with Mirror Designated Linen Closet Pocket Door for Easy Entry

BEDROOM

Dual Wardrobes (select models) King Size Bed (select models) Underbed Storage with Struts Residential Bedspread Bedroom Heat and A/C Vents Wired and Framed for Second Air Conditioner USB Ports

SAFETY EQUIPMENT

1-Year Emergency Roadside Assistance Plan

"Smart-Arm" Awning with Exterior Controls and Dimmable Lights

Solar Prep Back Up Camera Prep USB Charging Stations 18 GPH DSI Water Heater

Lippert "Solid Step" Entry Steps Extreme Thermal Package

Universal Docking Center

15K Quiet Cool Air Conditioner

Furrion "Chef Collection" Kitchen Appliances 30" Residential Microwave (bed slide models)

CRUSADER - STANDARDS & OPTIONS

Residential Kitchen Sprayer Faucet

Solid Surface Countertops

Shaker Style Interior Doors

5100 BTU LED Fireplace

Receiver Hitch

ETERNABOND CONSTRUCTION

Laminated Aluminum Framed Side Walls (R-11) Laminated Aluminum Framed End Walls (R-11) Laminated Aluminum Framed Main Floor (R-52) Laminated Aluminum Framed Slideout Walls and Slideout Roof (R-11)

UNIVERSAL DOCKING CENTER (UDC)

Cable and Satellite Hook-ups Black Tank Flush **Battery Disconnect Switch** Spray Port with Hot and Cold Water Coil Hose Simple Water Heater Bypass Switch Simple Winterization Switch Simple Winterization Draw Line City Water Connection Fresh Tank Gravity Fill

EXTREME THERMAL PACKAGE PLUS Enclosed and Heated Underbelly

Heated Holding Tanks **Enclosed Dump Valves** Heated Dump Valves Heated Basement Storage Astrofoil in Floor, Roof, Slideout Floor/Roof and Front Cap Zero Degree Extended Season Enjoyment

OPTIONS

Free Standing Table with 4 Chairs Dual Pane Windows 13.5K Bedroom Air Conditioner

00000000





UVW (Unloaded Vehicle Weight)* is the typical weight of the unit as manufactured at the factory. It includes all weight at the unit's axle(s) and tongue or pin and LP Gas. The UVW does not include cargo, fresh potable water, additional optional equipment or dealer installed accessories. *Estimated Average based on standard build optional equipment.

GVWR minus UVW. Available CCC should accommodate fresh potable water (8.3 lbs per gallon). Before filling the fresh water tank, empty the black and gray tanks to provide for more cargo capacity. ** Estimated average based on standard build optional equipment.

CCC (Cargo Carrying Capacity)** is the amount of weight available for fresh potable water, cargo, additional optional equipment and accessories. CCC is equal to

33BH



CONSTRUCTION

Gel Coat Fiberglass Exterior 5" Truss Rafters on 16" Centers with 3/8" Walk on Decking Fiberglass Roof Insulation (R-14) One Piece TPO Roof with 12 Year Warranty Upgraded Water Line Fittings with 25 Year Warranty Easy Access Low Point Drains Easy Access Fresh Water Drain Fresh Water Capacity - 60 Gallons Waste Water Capacity - 35 Gallons (33BH = 70 Gal) Gray Water Capacity - 35 Gallons

EXTERIOR STANDARDS

50 AMP Electrical System

Detachable 50 AMP Power Cord

Leak Guard Assurance Process

15,000 BTU Air Conditioner

Fully Enclosed Underbelly

Fiberglass Gel Coat Front Cap with LED Lights Oversized Pass Thru Baggage Doors **Extended Drip Spouts** Black, Dark Tinted, Radius Safety Glass Windows 30 lb. LP Bottles — Weight Distribution Design Folding Grab Handle 30" Radius Friction Hinge Entry Door Cable/Satellite Digital Antenna Lippert "Solid Step" Entry Steps Outside Television Hook-Up 15" Wheels and Tires (select models) E-Range Tires Water Heater Bypass Switch Winterization Valve Winterization Draw Line City Water Connection and Fresh Tank Gravity Fill Spare Tire

KITCHEN

Polished Nickel Fixtures and Hardware Deep Single Bowl Stainless Steel Kitchen Sink High Rise Metal Kitchen Faucet Residential Style Microwave Large Pots and Pans Drawer Sink Cover

Ouick Connect Exterior LP Connection

Doggy D-Ring

Bottle Opener

INTERIOR STANDARDS

Hardwood Cabinet Doors

Solid Wood Core Cabinets

Predrilled and Screwed Cabinetry

Separate Cable/Satellite Prep

Upgraded Residential Carpet

Large Panoramic Slide Room

Residential Hide-A-Bed Sofa

APPLIANCES/EQUIPMENT

Double Door Refrigerator

EZ Winterization Hook-Up

12 Volt Electrical System

Water Heater Bypass

Sound Bar with HDMI Pass-Through

Hi Capacity Gas Furnace (25,000 BTU)

6 gal Gas/Electric Water Heater with DSI

Range Hood with Light and Exhaust

Hi Capacity 12 Volt Water Pump

Windows (select models)

Premium Vinvl Flooring

Roller Shades

Large LED TV

Ball Bearing Extended Drawer Glides

Theater Seating with Recliners (select models)

BATHROOM

Residential Size Shower with Glass Doors ABS Tub Surround with Seat Deluxe Skyview[®] Skylight Over Tub Power Vent Fan Medicine Cabinet with Mirror Designated Linen Cabinets Foot Flush Toilet

BEDROOM

Large Wardrobe Slide Out Underbed Storage with Struts Residential Bedspread Bedroom Heat and A/C Vents Two Nightstands with 110 Outlets **USB Ports**

SAFETY EQUIPMENT CO Detector

LP Detector Fire Extinguisher Propane Alarm Smoke Alarm 1-Year Emergency Roadside Assistance Plan

ADVANTAGE PACKAGE (MANDATORY)

Exclusive Eternabond® Construction Furrion "Chef Collection" Kitchen Appliances Dexter E-Z Lube Axles 18 GPH DSI Water Heater Exterior Sprayport with Hot & Cold Water **Outside Speakers** LED Lit Power Awning Solar Prep Backup Camera Prep Universal Docking Center Black Tank Flush

Thermal Package Plus Seamless Residential Countertops Stainless Appliances Shaker Style Interior Doors 50 Amp Electrical Service Wired and Framed for 2nd A/C Lippert "Solid Step" Entry Steps **USB Charging Stations** Motion Detecting Light in Entry Way

CRUSADER LITE - STANDARDS & OPTIONS

15,000 BTU Air Conditioner

ETERNABOND CONSTRUCTION

Laminated Aluminum Framed Side Walls (R-11) Laminated Aluminum Framed End Walls (R-11) Laminated Aluminum Framed Main Floor (R-14) Laminated Aluminum Framed Slideout Walls and Slideout Roof (R-11)

UNIVERSAL DOCKING CENTER (UDC)

Cable and Satellite Hook-ups Black Tank Flush Battery Disconnect Switch Spray Port with Hot and Cold water Coil Hose

THERMAL PACKAGE PLUS

Enclosed and Heated Underbelly Heated Holding Tanks **Enclosed Dump Valves** Heated Dump Valves Heated Basement Storage

OPTIONS

Roof Ladder

Free-Standing Dinette Table and 4 Chairs 4 Point Electric Level-Up System 13,500 BTU Bedroom Air Conditioner













See back page for additional specification definitions.

A RENEWED COMMITMENT TO QUALITY.

When it comes to choosing an RV, customers demand quality. At Prime Time Manufacturing, we have renewed our commitment to product quality and customer satisfaction with our new Customer Assurance Inspection (CAI) process.

Before any RV can be cleared to leave our site, it must first pass a newly-developed, rigorous 125-point checklist. Our skilled technicians review every model from top to bottom, both inside and out. We check and double-check the entire unit, from water tanks to the electrical system, roof to underbelly, kitchen appliances and countertopsand everything in-between.

When you choose a Prime Time Manufacturing product, you can be assured that our enhanced commitment to quality has been developed with you in mind. Choose quality. Choose Prime Time Manufacturing.



Download the Prime Time Manufacturing mobile app or visit our dynamic online manual to enhance your ownership experience. These interactive options provide incredible ease and insight into use, maintenance and enjoyment of your Prime Time Manufacturing product, From "How-To" videos, pictures and illustrations of various components, systems and features, to fully searchable content and downloadable PDFs for individual component owner's manuals, answers are always just a click away.





View the online manual at http://www.primetimerv.com/OnlineManual.aspx or download our FREE app from the App Store or Google Play!

All information contained in this brochure is believed to be accurate at the time of publication. However, during the model year, it may be necessary to make revisions and Forest River, Inc., reserves the right to make all such changes without notice, including prices, colors, materials, equipment and specifications as well as the addition of new models and the discontinuance of models shown in this brochure. Therefore, please consult with your Forest River, Inc., dealer and confirm the existence of any materials, design or specifications that are material to your purchase decision.





Learn More

Scan this barcode using a QR Reader on your smart phone to learn more about Forest River.



www.primetimerv.com PO Box 330 • 55470 CR 1 • Elkhart, IN 46515



FROG™ the Forest **River Owners' Group!**

PRIME TIME

Manufacturing



CUSTOMER SATISFACTION



24/7 EMERGENCY ROADSIDE ASSISTANCE WITH VEHICLE PURCHASE

JUMP-STARTS SERVICE

MOBILE MECHANIC DEALER LOCATOR



www.ForestRiverBuyLocal.com

ADDITIONAL SPECIFICATIONS:

GVWR (Gross Vehicle Weight Rating) is the maximum permissible weight of the unit when fully loaded. It includes all weights, inclusive of all fluids, cargo, optional equipment and accessories. For safety and product performance do NOT exceed the GVWR.

GAWR (Gross Axle Weight Rating) is the maximum permissible weight, including cargo, fluids, optional equipment and accessories that can be safely supported by a combination of all axles.

Each Forest River RV is weighed at the manufacturing facility prior to shipping. A label identifying the unloaded vehicle weight of the actual unit and the cargo carrying capacity is applied to every Forest River RV prior to leaving our facilities. The load capacity of your unit is designated by weight, not by volume, so you cannot necessarily use all available space when loading vour unit.



PRE-DELIVERY INSPECTION FACILITY

20,000 square feet of quality assurance. The bare essentials for a premium product. This state-of-the-art facility gives immediate daily feedback to production for quality assurance in every unit built.