CEDAR CREEK

CEDAR CREEK

APPROVED



THE SMART CHOICE FOR THE EXPERIENCED RV'ER

THE SMART CHOICE

Experienced RV'ers know what they want. With over 23 years in the RV industry, Cedar Creek is truly considered one of the best built products in the marketplace. Enjoying the outdoor experience is what RVing is all about. We're dedicated to building better quality recreational vehicles...that's why many of our owners are enjoying their second and third units. See for yourself why Cedar Creek is the smart choice for the experienced RV'er.













CEDAR CREEK

THE ADVANTAGE

Cedar Creek extended stay fifth wheels deliver the comforts and conveniences of home while on the road. Spacious floorplans, name brand appliances and furniture, plus residential construction provide the reliability experienced RV enthusiasts expect from Cedar Creek. Wherever you travel, whether full-timing or weekending, Cedar Creek enhances peace of mind for life's great adventures.



RESIDENTIAL INTERIOR FEATURES INCLUDE:

- Ashley Grey Cabinetry
- Congoleum Flooring
- Shaw Carpeting
- Safe Night Accent Lighting
- Power Theater Seating with USB Ports
- Hide-a-Bed Sofa (some models)
- Residential Appliances
- 50" TV with Swing Arm

- Solid Surface Counter Tops
- Stainless Steel Under Mounted Sinks
- One-piece Back Splash
- Self-Closing Drawer Guides
- Hidden Hinges
- Dimmer Switches Throughout Including Slides
- Day / Blackout Roller Shades
- One-piece Residential Shower

- Porcelain Toilet
- Residential King Mattress
- Flip-top Dresser Storage
- 32" TV in the Bedroom
- Washer / Dryer Prep that allows side-by-side installation
- King Campground WiFi Extender
- Whisper Quiet Air Conditioners in the Living Room and Bedroom





4

This unique 388RK2 split-level floorplan includes a large rear kitchen, a spacious private master bathroom and dresser with hidden storage upstairs, plus a second half bath/laundry room on the lower level. A desk in the living room provides a comfortable space for work on the road. Shown with a 20 cu. ft. electric refrigerator with icemaker.







Clean, Simple Interfaces

This coach is powered by Firefly Integrations with advanced electrical automation.

Firefly specializes in developing simple interfaces for total system control.



Imagination • Innovation • Integration www.fireflyint.com







EXCELLENT STORAGE -INSIDE AND OUT

An exterior hide-a-way garage offers three times more cargo capacity than most fifth wheels.

This front living, bath and a half floor plan features a raised master bedroom, private master bath and stacked washer/dryer closet. Shown in Linen decor.











DDD

















- **A.** Stainless steel dishwasher is optional on select models.
- **B.** Free-standing four burner 24" gas range
- **C.** Double waste basket cabinet
- **D.** Clean up is quick and easy with stainless steel undermount sinks and this single handle, pull-out faucet with sprayer.
- E. Day shade and blackout roller shades are standard in all living areas.
- **F.** Optional side-by-side washer and dryer installation
- **G.** Our freestanding table comes standard with a large leaf extension, and four chairs, (two residential and two folding).
- H. Standard 20 cu. ft. residential stainless steel electric refrigerator with ice-maker and dedicated inverter
- Ι. Optional 18 cu. ft. stainless steel gas/electric refrigerator
- J. Full-size pantry with full extension pull-out drawers shelves, and 110V plug inside the cabinet
- **K.** All entertainment centers include a 50" TV, 12V AM/FM DVD player with waterproof exterior speakers, USB port and Bluetooth connectivity.
- L. The standard KING WiFiMAX router/range extender can be configured to connect to available networks and devices with password access.
- M. Cedar Creek fifth wheels are prewired for an optional Furrion rear camera or 4 camera security system.
- **N.** Heated front storage compartment provides over 100 cu. ft. of storage and includes an extra vacuum port for outside clean-ups.
- O. MorRyde "Step Above" 5-tier entry step provides secure footing as you enter our extra wide 32" entry door.

6





OUTDOOR PARTY CENTER

This party slide is only 20" wide, and tucks nicely into most fifth wheel front storage compartments. It packs a whopping punch with a 50" hidden TV on a double lift, a fold-up countertop with hidden storage, 110V mini refrigerator, and a Suburban gas griddle on a steel slide out tray.






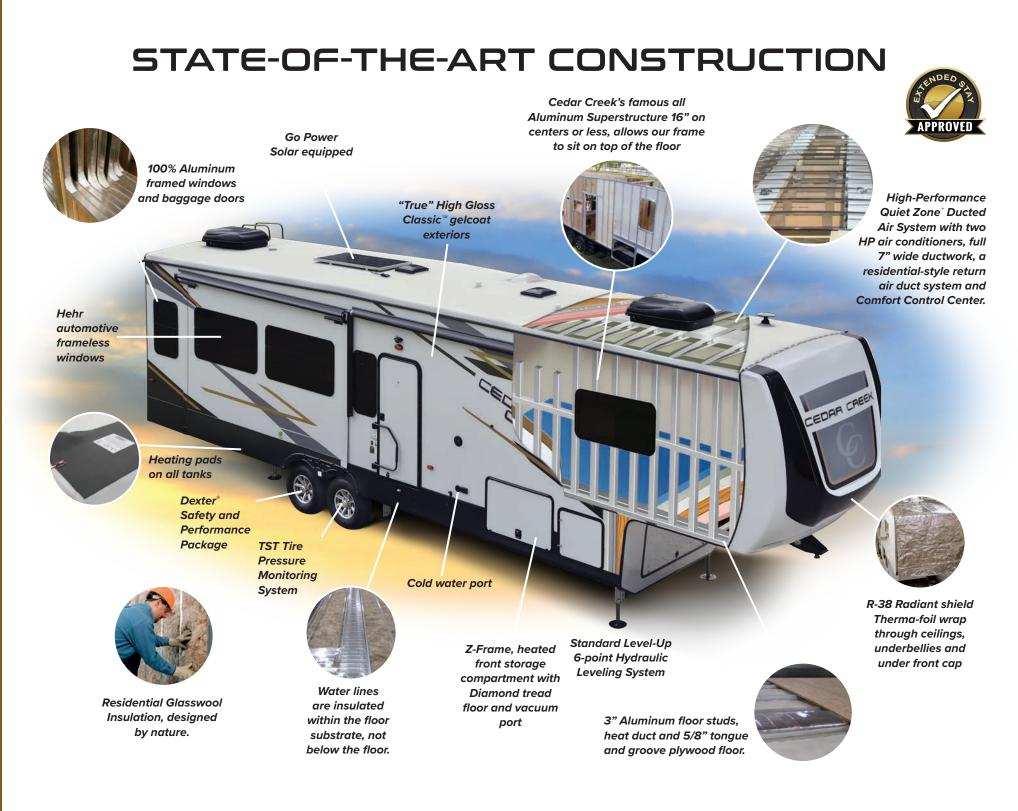












CONSTRUCTED FOR YEARS OF CAREFREE CAMPING

Cedar Creek is especially designed for living life on the road. Our strength comes from handmade 16" on center (or less), residential frame construction. "True" gelcoat exteriors and Silaprene adhesives provide outstanding resistance to UV, heat, cold, moisture, oils, gasoline and highway chemicals. This resilient bond grows stronger over time, and is why experienced RV'ers prefer Cedar Creek over laminated products - often returning for their second and third units. Cedar Creek is designed with serviceability in mind with removeable 4' x 6' ABS panels, 5/8" tongue and groove plywood floors, enclosed water lines and 12V heating pads on all tanks that allow for comfortable, extended camping in all seasons and years of worry free adventure.





Cold room tested to 0°F with standard insulation and heating pads that allow all season camping.









INDUSTRY LEADING TIRE PRESSURE MONITORING SYSTEM

Monitor your tires from the Driver's seat. Real time tire temperature and pressure readings are transmitted directly to our display. The system alerts you in the event of a tire puncture or other gradual pressure loss, sudden tire temperature increase, or rapid deflation of the tires. Increased awareness brings increased safety, tire life and fuel economy.



NEXT GENERATION

UPPER

DECK

Rhino Box upper deck

chassis innovation and

pin box design allows for

more robust front beam.



RV POWER SOLUTIONS

Cedar Creek models are all standard equipped with the Go Power Solar roof panel system. Unplug and go off grid. Charge your batteries anywhere the sun is shining.







SUPERIOR PERFORMANCE

Dexter[®] Axles/Brakes Suspension For Performance and Safety

- Nev-R-Adjust[®] Brakes are always properly adjusted for improved stopping power in half the distance
- Heavy Duty Axles with E-Z Lube[™] Hubs
- 16" Eight lug, ST, "G" rated, 14 ply tires on 7000 lb. Dexter[®] Axles
- "H" rated, 16 ply tires on 8000 lb. Dexter® Axles



TANDEM AXLE KIT

These shock absorbing equalizers dampen road shock and vibrations transferred from both the leading and trailing trailer axle leaf springs, a full 360° of protection.

- Automotive grade castings on all fasteners
- Provides the ride quality of a torsion axle
- Includes greaseable bronze bushinas
- Easy aftermarket upgrade



INTERACTIVE MOBILE MANUALS

Download our Cedar Creek mobile app or visit

our dynamic online manual to enhance your ownership experience. These interactive options provide incredible ease and insight into use, maintenance and enjoyment of your Cedar Creek product. Ranging from "How-To" videos, pictures and illustrations of various components. systems and features, to fully searchable content and downloadable PDFs for individual component owner's manuals, answers are always just a click away. View the online manual at www.forestriverinc.com/cedarcreek/ ownersmanuals, or download our FREE app from the App Store or Google Play!

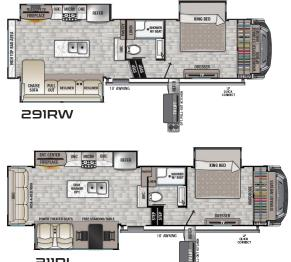


View our construction video or read our back to basics construction booklet to learn more at www.forestriverinc.com/cedarcreek





Check out the Optional Cedar Creek Party Center shown on page 7.





345IK

















375RD

PACK FOR ADVENTURE

Cedar Creek's **385TH** features a spacious rear garage that offers plenty of room for gear and toys. Stay outside where the action is with a convenient outdoor refrigerator and 32"

television. When the garage is fully extended it measures 110" $D \times 61$ " $W \times 84$ " H.



CEDAR CREEK FLOORPLANS

ADVANTAGE PACKAGE

(Mandatory Features)

- Cedar Creek's Famous All Aluminum Superstructure – 16" on Centers or Less
- "True" High Gloss Gelcoat Exterior (The Best of the Best in Exteriors)
- Solid Surface Countertops with Stainless Steel Under-mounted Sinks
- Animal Leash Latch
- Tire Pressure Monitoring System
- 2" Bike Rack Receiver
- Free Standing 24" Gas Range
- Day/Night Shades
- Automatic 6-Point Hydraulic Leveling System
- Quick Disconnect Exterior LP Gas Connection
- 20 Cu. Ft. Stainless Steel Electric Refrigerator with Ice Maker and Dedicated 1000W Inverter Unstated Generate Comments with Diamond
- Heated Storage Compartment with Diamond Tread Flooring

CONVENIENCE PACKAGE

• True Gelcoat, Painted, Front Cap

- Extra Wide 32" Entry Door with a Friction Hinge
- 5-Tier MorRyde® Easy-Steps™
- 12 Gallon LP/110V Hot Water Heater with Bypass Kit
- (2) High Performance (HP) Ducted Air Conditioners
 with Dual Zone Control and Cold Air Returns
 Vice MUE Ducted (Ducus Area and Cold Air Returns
- King WiFi Router/Range Extender
- 50" Flat Screen Television with Swing Arm
- Power Theater Seating with USB charging ports
- Variable Speed, Power Fan with Rain Sensor Override in Kitchen
- Slam Latch Baggage Doors with Magnetic Catches
- USB Ports Throughout
- Prepped for an Optional Washer and Dryer
 Full Extension Drawer Glides with Self-closing Drawers
- Total Unit Control with Vegatouch Panel and Firefly Dimmer Switches that Include Wireless Connectivity to Your Phone
- Intervac Central Vacuum System with Front Storage Compartment Port and Interior Automatic Dustpan

STANDARD FEATURES

EXTERIOR

- Silaprene[®] Bonded Sidewalls resilient, with outstanding resistance to UV, heat, cold, moisture, oils, gasoline, highway chemicals. Creates a bond that grows stronger with age and resists delamination.
- 21.000 Lb. Rhino Box Hitch
- Dexter Performance Safety Package
 Heavy Duty Axles with E-Z Lube[™] Hubs DEXTER AXLE
- Trailair Road Armor Tandem Axle Kit with Bronze Bushings
- Z-frame with Metal Wrapped Skirting to the Frame
- Frameless, Tinted Automotive Style Windows
- Lionshead Special Trailer (ST) Tires with "No Excusos" One Veet County
- "No Excuses" One Year Guarantee! • 4' x 6' ABS, Ribbed, Removable Underbelly Panels

- Full, Walk-on Roof with Tufflex PVC Roof Vinyl
 12V Heating Pads on All Black, Grey, and Fresh
 - Water Tanks
 Black Electric Awning with Upgraded Fabric
 and LED Night Lights
 - Full Docking Station with Multi-function Tank Levers, Outside Shower, Black Tank Flush,
 - 12V Battery Disconnect • Door Side, Cold Water Port
 - 50 Amp Power Cord Reel
 - Mini Outdoor Kitchen area with Mini Fridge and Slide Out Grill (375BHO, 377BH Only)
 - 190 Watt Solar Panel
 - One Year of Saferide[™] RV Roadside Assistance
 - Free Membership to Forest River Owners
 - Group (F.R.O.G.)

ELECTRONICS

- 32" Television in the Bedroom
- 12V AM/FM/DVD Stereo System with
- (2) Waterproof Exterior Speakers(2) Exterior Satellite and Cable Hook-ups to
- Bedroom and Living Room
- Prewired for Satellite to the Roof

KITCHEN

- Ashley Grey Cabinet Doors and Fascia in Kitchen and Living Room
 LED Lighting Fixtures
 Kitchen Pantry with Full Extension Pull-out
- Drawers (Where applicable)
- Residential, High Top, Swivel, Kitchen Faucet with Pull-out Sprayer
- Stainless Steel, 30" Over the Range Microwave Oven
- Full Panel Backsplashes (Where applicable)
- Backlit Medallion Over the Island
 Free Standing Table with Center Leaf and
- (4) Chairs (2 Folding /2 stationary with hidden storage)
- Congoleum[®] Flooring throughout the Living Room, Bedroom, and Bath (Carpet mandatory in dining slide)

LIVING ROOM

- Larger Full View Windows Every Window Opens for Ventilation
- Luxury Hide-a-Bed Sofa
 - 36" Fireplace
 Congoleum[®] Flooring (Carpet mandatory in dining slide)

BATHROOM

- Full 48" x 30" Rectangular Shower with Large Seat and Sliding Glass Doors
- Large Single or Double Faucet Sinks with White Cabinetry
- Skylight Over the Shower
- Upgraded Shower Head
- 18" High Porcelain Toilet with Top Circular Flush System
- Create-A-Breeze Circulation Fan
- Convenient Wall Switches for Fan and Lights
- Extra Storage for Linens
- LED Night Lighting Under the Vanity

BEDROOM

- Black-out Night Shades (Bedroom only)
- Individual Reading Lighting Above the Bed

BAHAMA

BSCOTT

LINEN

388RK2 388WDM

18115 lb.

2115 lb.

13144 lb.

4971 lb.

41' 6"

13' 5"

96"

69 gal.

82 gal.

41 gal.

21 ft.

*On-Demand, Tankless Water Heater

18000 lb.

2100 lb.

12809 lb.

5132 lb.

41'7"

13' 5"

96"

69 gal.

82 gal.

41 gal.

18 ft.

GVWR (Gross Vehicle Weight Rating) - is the maximum permissible weight of the unit when fully loaded. It includes all weights, inclusive of all fluids, cargo, optional equipment and accessories. For safety and product performance do NOT exceed the GVWR

UVW (Unloaded Vehicle Weight)* - is the typical weight of the unit as manufactured at the factory. It includes all weight at the

unit's axle(s) and tongue or pin and LP Gas. The UVW does not include cargo, fresh potable water, additional optional equipment

CCC (Cargo Carrying Capacity)** - is the amount of weight available for fresh potable water, cargo, additional optional equipment and accessories. CCC is equal to GVWR minus UVW. Available CCC should accommodate fresh potable water (8.3 lbs per gallon).

Each Forest River PV is weighed at the manufacturing facility prior to shipping. A label identifying the unloaded vehicle weight of the actual unit and the cargo carrying capacity is applied to every Forest River RV prior to leaving our facilities. The load capacity of your unit is designated by weight, not by volume, so you cannot necessarily use all available space when loading your unit.

377BH

16135 lb.

2135 lb.

12679 lb.

3456 lb.

42' 5"

13' 5"

96"

69 gal.

82 gal.

41 gal.

21 ft.

GAWR (Gross Axle Weight Rating) - is the maximum permissible weight, including cargo, fluids, optional equipment and

Before filling the fresh water tank, empty the black and gray tanks to provide for more cargo capacity.

375RD

18110 lb.

2110 lb.

13874 lb.

4236 lb.

42' 6"

13' 5"

96"

69 gal.

82 gal.

41 gal.

18 ft.

accessories that can be safely supported by a combination of all axles.

*Estimated Average based on standard build optional equipment.

**Estimated average based on standard build optional equipment.

375BHO

16170 lb.

2170 lb.

13359 lb.

2811 lb.

43' 4"

13' 5"

96"

69 gal.

82 gal.

41 gal.

18 ft.

or dealer installed accessories.

371FL

16615 lb.

2615 lb.

13564 lb.

3051 lb.

41' 11"

13' 5"

96"

69 gal.

82 gal.

41 gal.

18 ft.

345IK

16190 lb.

2190 lb.

12224 lb.

3966 lb.

38' 10"

13' 5"

96"

69 gal.

82 gal.

41 gal.

18 ft.

360RL

16525 lb.

2525 lb.

13134 lb.

3391 lb.

40' 7"

13' 5"

96"

69 gal.

82 gal.

41 gal.

18 ft.

ហ

Z

F

Ω

0

۵

Ζ

٩

ហ

W

r

כ

⊢ ∢

W

Ū

ñ

٩

0 Z

₹ T

່ທ

Y

W

Ш

Ľ

U

r

٩

Ш

U

11

385TH

18000 lb.

3176 lb.

14190 lb.

3810 lb.

42' 4"

13' 5"

96"

69 gal.

82 gal.

41 gal.

18 ft.

- USB Plug-ins on Each Side of the King Bed
 Standard 72" x 80" King Bed (N/A 385TH)
- Standard 72" x 80" King Bed (N/A 3851H)
 Flip-Up Dresser Top with Hidden Storage
- Flip-Op Dresser Top with Hidden Stora
 Storage Area Under the Bed

OPTIONS

EXTERIOR

- 21,000 Lb. Trailair Air Ride Hitch
 Dual Pane Frameless. Tinted Windows
- Furrion Rear Observation or (4) Camera Security Systems
- Slide-out Awning Toppers
- Side-out Awning toppers
 12' THULE[®] Power Awning on Dining Slide
- 12 THOLE® Power Awning on Dining 3 (N/A 371FL, 375RD, 385TH)
- Heat Pump on Main Air Conditioner
- Truma[™] On-Demand Hot Water System
- Second Go Power Solar Panel
- Full Body Paint Package
- LP Generator Prep
- 5.5K Onan Marquis Gold LP Generator with Prep

Optional 30" Convection/Microwave

Trackless Shaw[®] Carpet in the Living Room

Dishwasher in the Island (N/A 385TH, 371FL,

Booth Dinette (N/A 371FL, 375RD, 385TH,

Cedar Creek Outdoor Party Center in Front

Storage Compartment (N/A 385TH, 371FL)

 King, Roof Mounted Satellite – My Dish RV Flexible Programming Including Local Channels

KITCHEN • 18 Cu. Ft., Stainless Steel, Gas/Electric Refrigerator

or Bedroom

388RK2)

388RK2)

BEDROOM

Circulation Fan

MODEL

GVWR

UVW

CCC

Hitch Weight

Exterior Length

Exterior Height

Exterior Width

On Demand

Fresh Water*

Grey Water

Black Water

Awning Size

Upgraded Luxury King Bed

Upgraded Luxury Queen Bed

Optional Side-by-Side Washer/Dryer

291RW

14350 lb.

2350 lb.

11414 lb

2936 lb

34'7"

13' 5"

96"

69 gal.

82 gal.

41 gal.

18 ft.

311RL

14435 lb.

2435 lb.

11244 lb.

3191 lb

37'

13' 5"

96"

69 gal.

82 gal.

41 gal.

18 ft.

Cadet Wall Mounted Heater with

CEDAR CREEK FULL BODY PAINT



SAPPHIRE

OPAL

ONYX

Full Body Paint will turn heads wherever you travel. These bold new exterior options are offered along with our Standard Graphics.





THE SMART CHOICE FOR THE EXPERIENCED RV'ER

FOREST RIVER INC. CEDAR CREEK DIVISION

501 Hawpatch Road • Topeka, IN 46571 Phone: 260-593-4013 • Parts & Service Phone: 260-593-4000 On The Web at: www.forestriverinc.com/cedarcreek







All information contained in this brochure is believed to be accurate at the time of publication. However, during the model year, it may be necessary to make revisions and Forest River, Inc., reserves the right to make all such changes without notice, including prices, colors, materials, equipment and specifications as well as the addition of new models and the discontinuance of models shown in this brochure. Therefore, please consult with your Forest River dealer and confirm the existence of any materials, design or specifications that are material to your purchase decision. ©2021 Cedar Creek, a Division of Forest River, Inc., a Berkshire Hathaway company. All Rights Reserved. 09/21



www.forestriverfrog.com

YOUR CEDAR CREEK DEALER



PRE-DELIVERY INSPECTION FACILITY

20,000 square feet of quality assurance. The bare essentials for a premium product. This state-of-the-art facility gives immediate daily feedback to production for quality assurance in every unit built.



